

Supporting Information

for

Novel truxene-based dipyrromethanes (DPMs): synthesis, spectroscopic characterization and photophysical properties

Shakeel Alvi and Rashid Ali

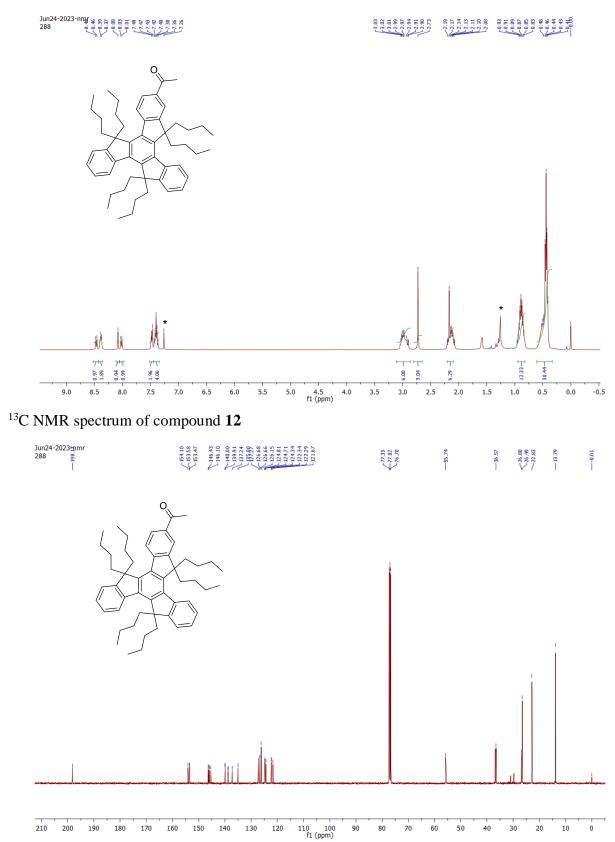
Beilstein J. Org. Chem. 2024, 20, 2163–2170. doi:10.3762/bjoc.20.186

¹H NMR, ¹³C NMR and HRMS spectra of all the synthesized compounds

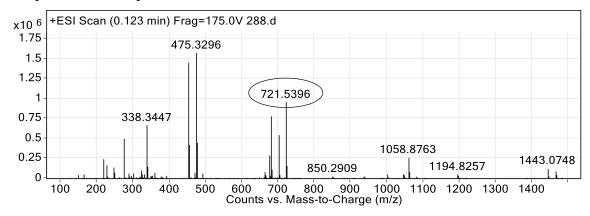
License and Terms: This is a supporting information file under the terms of the Creative Commons Attribution License (https://creativecommons.org/ licenses/by/4.0). Please note that the reuse, redistribution and reproduction in particular requires that the author(s) and source are credited and that individual graphics may be subject to special legal provisions.

Table of contents

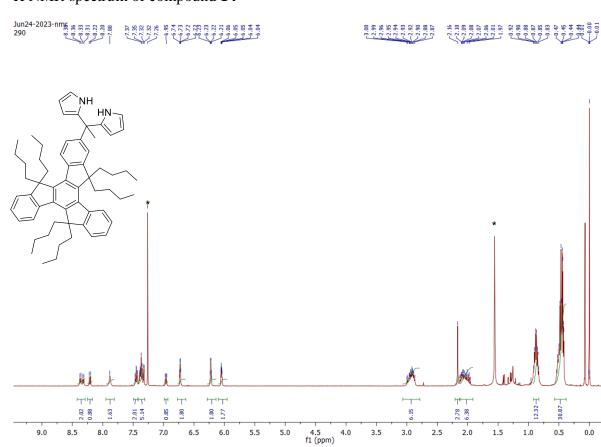
¹ H NMR and ¹³ C NMR spectrum of compound 12	S 2
HRMS spectrum of compound 12	S 3
¹ H NMR spectrum of compound 14	S 3
¹³ C NMR and HRMS spectrum of compound 14	S 4
¹ H NMR and 13C NMR spectrum of compound 15	S 5
HRMS spectrum of compound 15	S 6
¹ H NMR spectrum of compound 16	S 6
¹³ C NMR and HRMS spectrum of compound 16	S 7
¹ H NMR spectrum of compound 17	S 8
¹ H NMR spectrum of compound 18	S 8
¹³ C NMR and HRMS spectrum of compound 18	S9



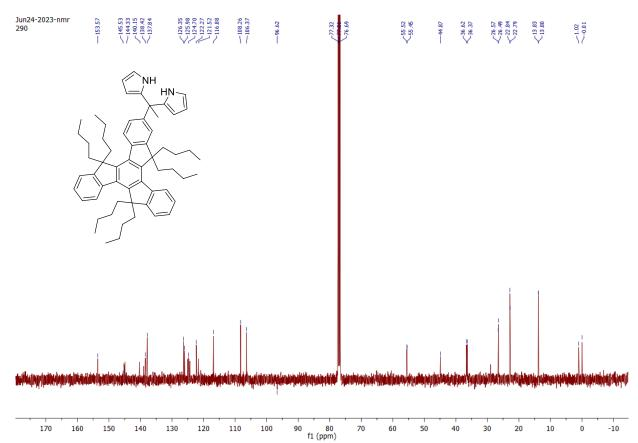
HRMS spectrum of compound 12



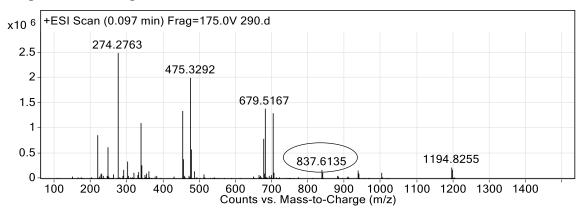
¹H NMR spectrum of compound **14**



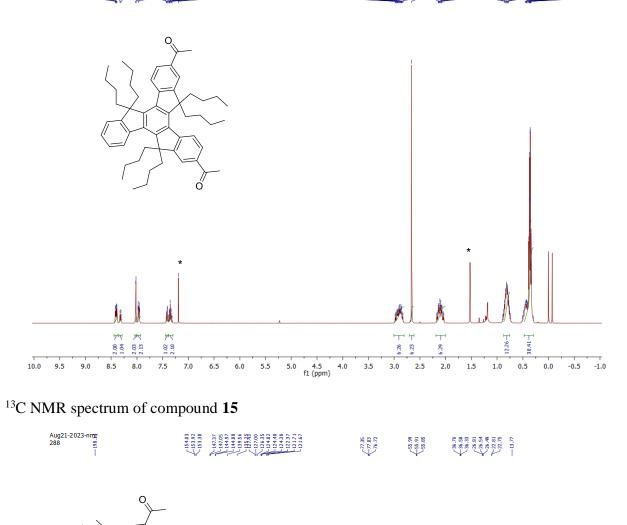
-0.5

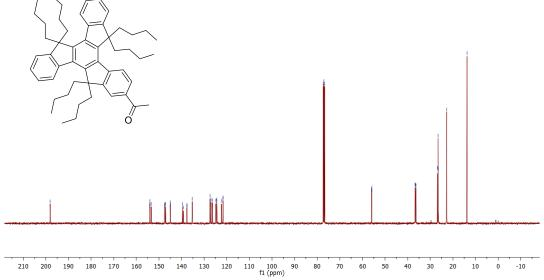


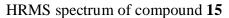
HRMS spectrum of compound 14

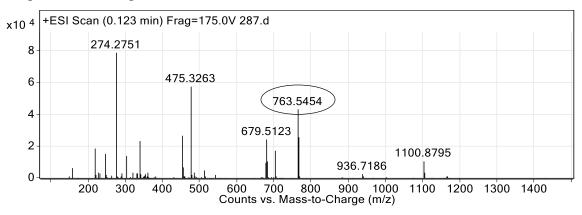


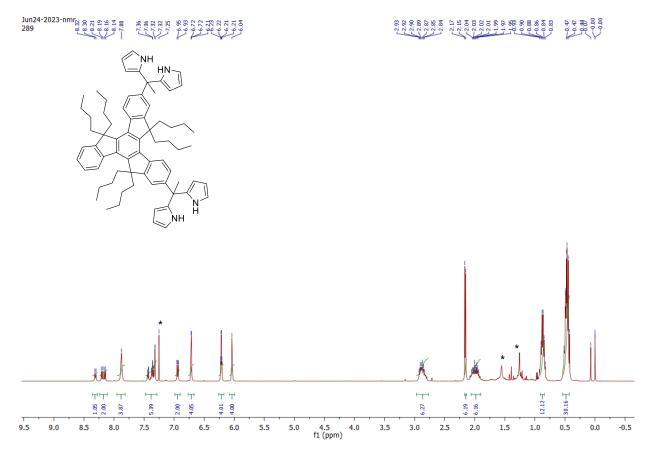
72.88 72.99 72

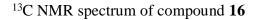


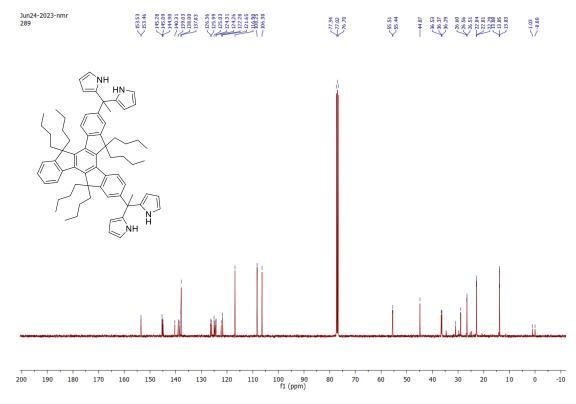




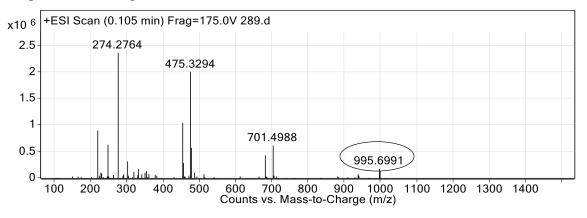


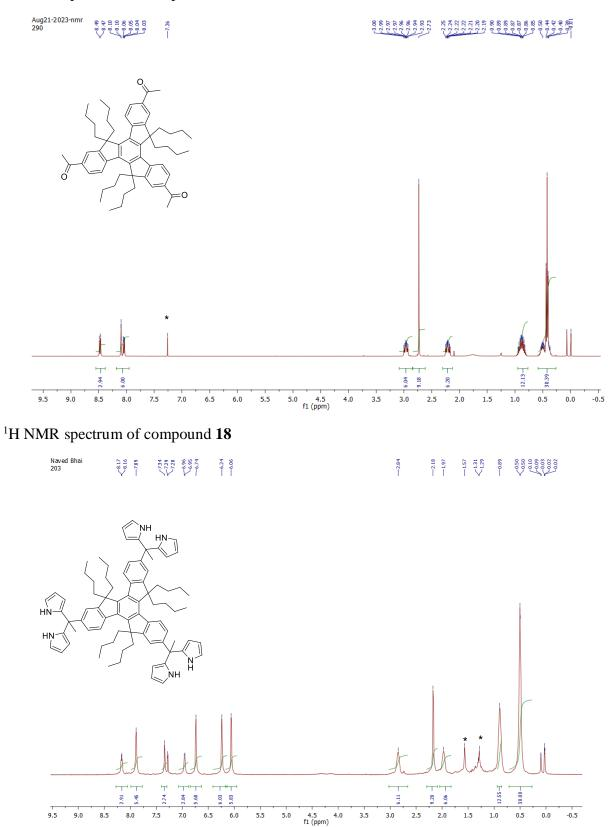


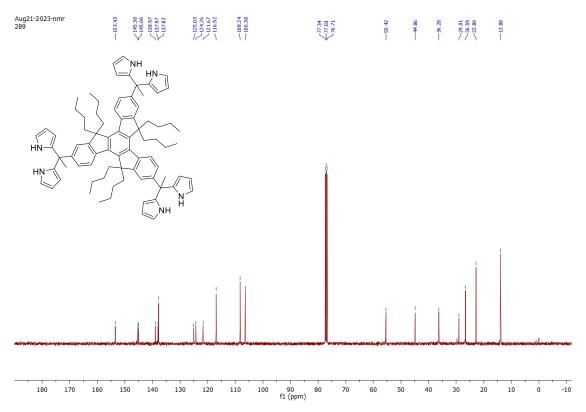




HRMS spectrum of compound 16







HRMS spectrum of compound 18

